Broadcast Catalog



#### Stock

Check Distributo

## Serial Digital BNC Connectors

Bomar's true 75 ohm BNC connectors fit all standard broadcast cables and utilize standard existing tooling. Made from precision machined brass, these rugged connectors maintain excellent return loss in analog and serial digital applications. 50 Ohm versions also available. Precision matched for each cable. The SBC number identifies the cable manufacturer's part number. An easy choice.

Part Number	Seos Stor	Cable	Tool PN
SBC1164B		1164B	BDHD200
SBC1167B	Ø	1167B	BDHD200
SBC1407B	S	1407B	BDHD100
SBC1426	ß	1426	BDHD100
SBC1505A	K	1505A	BDHD100
SBC1506A	N	1506A	BDHD100
SBC1520A	K	1520A	BDHD200
SBC1694A	N	1694A	BDHD100
SBC1695A	N	1695A	BD10410
SBC1855A	N	1855A	BDHD200
SBC1865A	N	1865A	BDHD200
SBC5565	N	5565	BDHD100
SBC5765	N	5765	BDHD100
SBC7501	N	7501	BDHD100
SBC7536	N	7536	BDHD200
SBC7538	Ø	7538	BDHD100
SBC7731A	N	7731A	BD11012A
SBC8279		8279	BDHD100



Connectors for many other cable part numbers available. Contact Bomar or your distributor.

Part Number	Potto	Cable	Tool PN
SBC82108	N	82108	BDHD100
SBC8218		8218	BDHD200
SBC82259		82259	BDHD100
SBC8215		8215	BDHD100
SBC8241		8241(A)	BDHD100
SBC8279		8279(A)	BDHD100
SBC8281		8281(B),(F)	BDHD100
SBC83264		83264	BDHD100
SBC88281	N	88281	BDHD100
SBC89108	N	89108	BDHD100
SBC89259		89259	BDHD100
SBC9141		9141	BDHD100
SBC9165	N	9165	BDHD100
SBC9209		9209	BDHD100
SBC9221		9221	BD11016
SBC9231		9231	BDHD100
SBC9248		9248	BDHD100
SBC9259		9259, 9659	BDHD100

broadcast distributors



Part Number	Die Size
BDHD100	.324, .255, .068, .042
BDHD200	.255, .213, .178, 100, .068, .042

Broadcast Connectors

Crimp tool for most Serial Digital and HD BNC Plugs \*



#### Ask for P/N BD44008

Bomar's new BNC removal tool allows easy removal of BNC connectors in dense patch panel applications.



#### **RCA Crimp Connectors**

This new Broadcast Grade crimp RCA plug will crimp onto standard RG 6 and RG 59 style coaxial cables and the *new* mini-RG59 type. The introduction of this series will compliment the Bomar SBC series 75 ohm connectors which are supplied to the broadcast systems integration.  $\square$ 

Part No.	Potto	Description	Hex Crimp	Tool
RBC1505A		RCA crimp for 1505A cable	.255/.068	BDHD100
RBC1694A		RCA crimp for 1694A cable	.324/.068	BDHD100
RBC1855A		RCA crimp for 1855A cable	.178/.068	BDHD200

RoHS compliant

- Page 2 -

back to index



Manufactured of precision-machined brass, with heavy nickel plating, these corrosion-resistant parts feature nickel-plated, semi-captive contacts for long-lasting connections. Their advanced shielding technology provides maximum isolation from EMI and RFI interference. Each connector is shipped with six color-coded O-rings to allow easy identification when systems require multiple cables.


## Compression Connectors - Broadcast Grade

Part No.	Potts	Fig.	Description
KCC1505B		1	BNC compression for 1505A cable (RG 59)
KCC1505F	N	2	F compression for 1505A cable (RG 59) RED **
KCC1505R	N	3	RCA compression for 1505A cable (RG 59)
KCC1694B	N	1	BNC compression for 1694A cable (RG 6)
KCC1694BQ	N	1	BNC compression for 1694A cable (RG 6 QUAD)
KCC1694F		2	F compression for 1694A cable (RG 6) YELLOW **
KCC1694FQ		2	F compression for 1694A cable (RG 6 QUAD) BLUE **
KCC1694R		3	RCA compression for 1694A cable (RG 6)
KCC1855B		1	BNC compression for 1855A cable (RG 59 mini)
KCC1855F		2	F compression for 1855A cable (RG 59 mini)
KCC1855R		3	RCA crimp for 1855A cable (RG 59 mini)
BDKC6000		4	Compression tool for KCC series

RoHS compliant







#### High Definition BNC Connectors

*The Shadow*  $^{TM}$  in the trade name for the best high definition BNC connector available at any price Shadow  $^{TM}$  **BNC** connectors fit all standard broadcast cables and utilize most standard existing tooling. These connectors are made from precision machined brass. Insulator material is high density TFE to maintain a perfect dielectric constant. Bomar connectors utilize a .042 diameter gold plated contact pin to maintain the best return loss in high definition applications.

*The Shadow*<sup>TM</sup> is precision machined (not die-cast) from brass. A special black nickel plating is applied for a beautiful finish that is easily identifiable as a high definition connector. Each connector is precision matched to a specific cable type.

Uses standard commercial tooling. However, Bomar die sets are available for use with KTH1000 frame. ☑ RoHS compliant

Part Number	Posto	Cable	Hex Crimp	Tool	
HBC1505A		1505A	.255/.042*	BDHD100	
HBC1694A		1694A	.324/.042*	BDHD100	
HBC1694AX		1694A	.278/.042*	BDHD100	
HBC1855A		1855A	.178/.042*	BDHD200	
HBC179DT		179DT	.213 ferrule only*	BDHD200	
BD17900		12 Point Tool	.042 (pin only)		
* We recommend 12 point tool for .042 pin Bomar BD17900 (See Below)					
Other cable sizes are availa	able by	special order.			





BD17900

#### In an independent test The Shadow<sup>™</sup> proved to have the best return loss results at 3GHz.

S

Freq in GHz	Return Loss (No Cable)	Return Loss (No Cable)	Return Loss (No Cable)	Return Loss (No Cable)	Return Loss (No Cable)
XXX	Bomar	K-Brand	A-Brand	AM-Brand	T-Brand
2.0	- 29.4 dB	- 22.6 dB	- 23.3 dB	- 44.8 dB	- 21.4 dB
2.6	- 26.6 dB	- 20.3 dB	- 20.9 dB	- 22.3 dB	- 20.2 dB
3.0	- 23.1 dB	- 18.0 dB	- 17.4 dB	- 20.0 dB	- 19.0 dB

Bomar P/N HBC1694A HP8648C, Slotted Line (Connector Only Used For True Results.)

2




- Page 3 -

## Analog BNC Connectors

BNC three piece crimp connectors feature semi-captive contacts that "click" into place assuring perfect installation. Each crimp pin has a vent hole for optional soldering. Soldering is recommended for all stranded conductors 26 AWG or smaller.

Part No.	Ports	Description	Fig.
310A205A		6, 21AWG Center Conductor	1
310A205A18		6 CATV, 18AWG Center Conductor	1
310A204F		58A/U, 58C/U Stranded, 141, Thin PVC	1
310A205FS	ß	58/U Solid Conductor	1
310A205FV	ß	58/U Thin-Net Plenum	2
310A204G	N	59, 62, 210	1
310A205G20		RG59 20 AWG Center Cond.	1
310A205G23		Belden 8241	1
310A205MV		174, 178, 196, Mini RGB Cable	3
310A205N	N	179, 187	3
310A205P	Ø	223	1
310B205Q	ß	Belden 8281 True 75 Ohms	1
310A204T	Ø	59, 62, Plenum	2
310A208W2		Mini 59, RGB Cable (26 AWG)	2
320A204F	Ø	58A/U, 58C/U Stranded, 141, Thin PVC	4
320A204G	ß	59, 62, 210	4
320A205FV		174, 178, 196, Mini RGB Cable	5
320A204T		59, 62, Plenum	5



RoHS compliant

SSS

## Analog N Connectors

N Series connectors are medium sized, and weatherproof. The coupling method utilizes a screw system designed for use at frequencies up to microwave. These connectors are particularly useful where precision performance is necessary such as in satellite communications, MATV, radio transmitter antenna systems and other high-tech electronic equipment. Because of the quality manufacturing tolerances these connectors ensure excellent performance throughout 0-18GHz

Part No.	Pots	Description	Fig.
110A205BC		"N" Cable Plug to Fit RG8 and RG214 Cables	6

Two ferrules supplied: For applications with both RG8 and RG214 cables

Fig.6

RoHS compliant

3



#### back to index

- Page 4 -

## Adapters

Standard adapters are designed for analog and serial digital applications below 2 GHz. Shown below are some of the more popular types. Contact Bomar for a complete listing.

Part Number	POAS	Description	Fig.		
03505		N Male to BNC Male	1	A DURING	
313505		N Male to BNC Female	2	for any the	And the second s
1323505	N	N Female to BNC Female	3		
132A505	N	N Female to Female	4	Fig. 1	Fig. 1 Fig. 2
151A505	Ø	N Right Angle Male to Female	5		
330A505		BNC Male to Male	6	-	
332A505	ß	BNC F/F 50Ω Splice	7	E.C.	
332A705	Ø	BNC F/F 75Ω Splice	7		
335A544	Ø	BNC F/F 50Ω Panel	8	Fig. 4	Fig. 4 Fig. 5
335A744		BNC F/F 75Ω Panel	8		
335R544		BNC F/F 50Ω Isolated Panel	8		255
335R744		BNC F/F 75Ω Isolated Panel	8	FE	FE G
343A505		BNC F/M/F "T" Adapter	9		-
345A505		BNC F/F/F "T" Adapter	10		
5313501		TNC Male to BNC Female	11	Fig. 7	Fig. 7 Fig. 8
R0811		RCA Female to N Male	12		
R0842		RCA Male to BNC Male	13	and the second s	
R0844		RCA Male to BNC Female	14	C.D.	E B C
R0847		RCA Male to F Male	15		
R0849	V	RCA Male to F Female	16	Fig. 10	Fig. 10 Fig. 11
RoHS compliant					
				Fig. 13	Fig. 13 Fig. 14

Adapter Kit

- Alter

Fig. 16

Kits are in zippered leather cases and contain enough parts for hundreds of combinations of

adapters.

**ADPT1** is a 30 piece kit containing 2 each males and females of: BNC, TNC, N, Mini-UHF, UHF, SMA and 6 universal adapters. Made of machined brass and nickel plated bodies. Gold contacts. Commercial grade.

**ADPT2** is a 40 piece kit containing 2 each males and females of: BNC, TNC, N, Mini-UHF, UHF, SMA, F, RCA and 8 universal adapters. Made of machined brass and gold plated bodies. Gold contacts. Broadcast grade rated.

☑ RoHS compliant



back to index

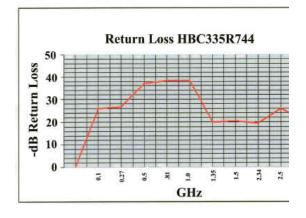
4

- Page 5 -

# The First BNC/Female / Female Isolated Panel Connector Rated for High Definition

This BNC connector was designed from the contact up to meet the rigid standards for HDTV. Bomar is the first to develop a panel connector of type to perform as well at frequencies from 100MHz to 3 GHz. It is panel isolated and has a black nickel plated threaded bushing and flange. The attractive black metal flange identifies the connector as one of the Shadow TM HBC series HD connectors. Ask for HBC335R744.





Part No.	Potts	Description
HBC335R744	N	BNC F/F <b>HD</b> Isolated 75 $\Omega$ Panel Feed thru

RoHS compliant

## BNC Precision 75 Ohm Terminator .1% Tolerance

#### Features and Specifications

Precision 0.1% Terminator Rated for HD Test Applications True 75 Ohm Impedance Internal construction designed to perform in HDTV and broadband frequencies. All precision machined brass body with, gold pin, Teflon insulator and heavy bright nickel plating on the body.

Part No.	Potts	Description
HBC310X075		BNC F/F <b>HD</b> Isolated 75 $\Omega$ Panel Feed thru



Page	7	of	7
------	---	----	---

5

RoHS compliant	
Standard 5% tolerance 50 ohm and 75 ohm terminato ohm)	rs also available. Ask for 310X054 (50 ohm) and 310X075. (75
back to index	
-	Page 6 -

#### *EZ-RJ45*<sup>TM</sup>

The new patented **EZ-RJ45**<sup>TM</sup> connector simplifies installation by allowing the pairs to be inserted through the connector. There is no difficult to handle liner or wire bar to deal with. Inspection of the correct conductor order is done before crimping so no connector is wasted because if incorrect wiring. The conductors are able to be pulled forward so the pairs are very close to the contacts. This method allows the integrity of the pairs to maintain Category Five, and even enhanced Category 5 and Category 6 capabilities. (50 u in. gold)

The EZ-RJ12<sup>TM</sup> and both EZ-RJ45<sup>TM</sup> can be crimped with most any standard tool, then trimmed with a cutter or small utility knife. However, the new BD45000 crimp tool crimps and trims the exposed conductors in one operation. The vertical action of the tool makes a uniform and positive crimp.

PartNo.	Potts	Description	
300566EZ		6P6C EZ-RJ12 Plug	RJ12
300568EZ	N	8P8C EZ-RJ45 Category 5 Plug	RJ45
300668EZ	V	8P8C EZ-RJ45 Category 6 Plug NEW	RJ45
300668SEZ		8P8C EZ-RJ45 Shielded Category 6 Plug NEW	RJ45
BD45000	-	Crimp and Trim Tool for EZ RJ12, EZ RJ45 Cat 5 & 6	
BD45000BL	-	Replacement Blades ( 2 per Pkg ) for BD45000 Tool	
CXB300EZ	-	Cable Boot with Strain Relief (Required for Cat 6)	
CXB500EZ	-	Cable Boot SNAGLESS Cat 5 (color: clear) NEW	
CXB600EZ	-	Cable Boot SNAGLESS Cat 6 (color: clear) NEW	

Video Demo



**Back to Index**